Brand new Moodle theme released! Based on Boost and packed with exciting new features.

View Demo (https://elearning.3rdwavemedia.com/themes/moodle-theme-maker/)

3

(https://elearning.3rdwavemedia.com/)

How to make useful Moodle course layout/component templates available to your teachers in Moodle's text editor

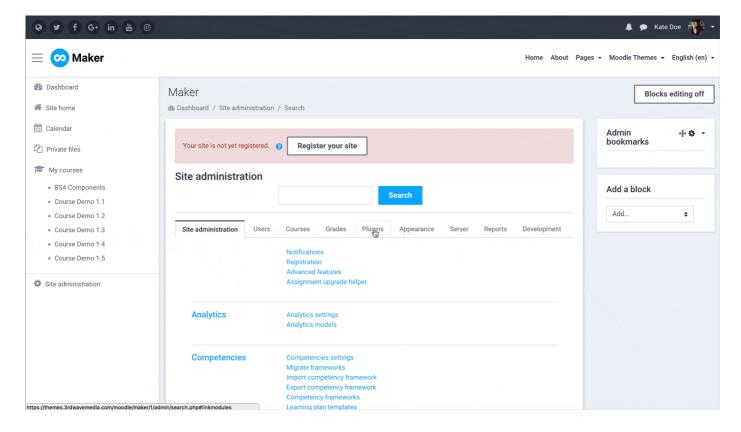
Posted on April 23rd, 2018

Want to provide predefined and preformatted course layout/component templates such as **tables**, **cards**, **badges and buttons** for your teachers to easily drop into courses they are creating? We've found the perfect solution for you – you can install a Moodle plugin called "Templates" (https://moodle.org/plugins/atto_templates) to achieve that. This could be a great way to **empower your teachers to create engaging courses with beautiful layouts and useful components**. You can even use this to make fully-fledged course templates for teachers to choose from.

In this tutorial we will walk you through the whole process of making a template available for your teachers to use in Moodle's text editor.

Step 1 - Install Plugin

Download the "Templates" plugin (https://moodle.org/plugins/atto_templates) from Moodle's plugins directory and upload the downloaded zip file to your Moodle's plugins page: Site administration > Plugins > Install plugins



Step 2 – Create Templates

Go to the plugins' settings page to add your templates: Site administration > Plugins > Text editors > Atto HTML editor > Template settings

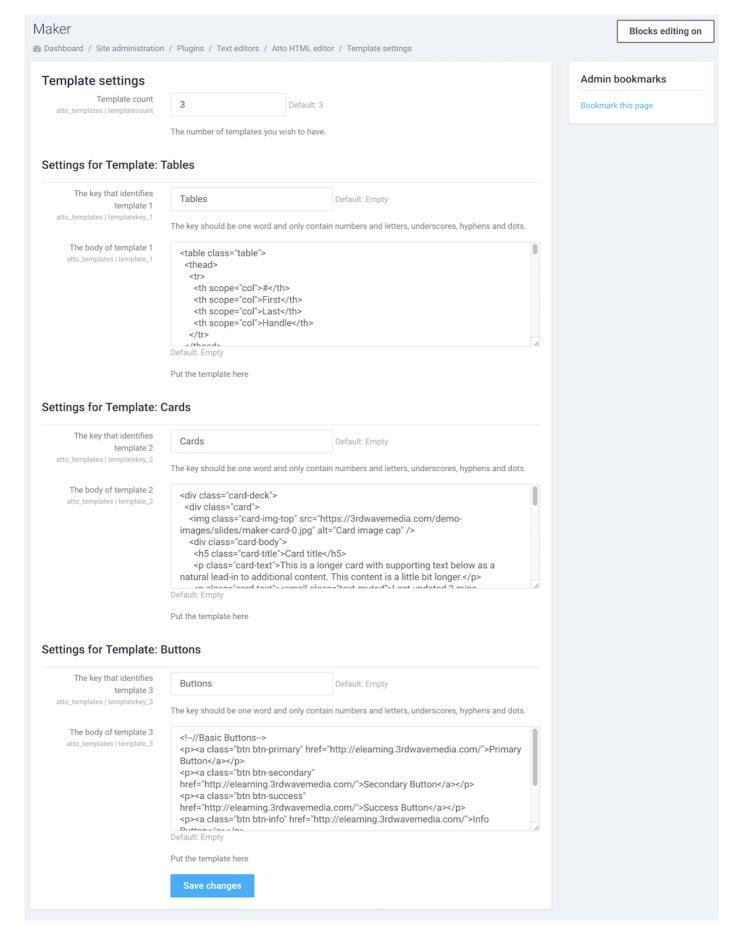
By default, you can add 3 templates but you can add as many templates as you want by increasing the number in the "**Template count**" field.

To define a template, you need to enter the **template name** (plain text) and **content** (raw HTML code). For this tutorial, we created three templates called "tables", "cards" and "buttons". **The HTML code used in the templates was taken from the built-in Bootstrap components in our Moodle theme Maker (https://elearning.3rdwavemedia.com/blog/moodle-theme-maker-useful-bootstrap-4-components/3139/) (Maker (https://elearning.3rdwavemedia.com/themes/moodle-theme-maker/) is the theme used for the demo site)**

★ If you are using our premium Moodle themes (https://elearning.3rdwavemedia.com/themes/), there are lots of built-in Bootstrap components you can utilise to create your templates. You might find the tutorials below useful:

Maker Theme: Tutorial (https://elearning.3rdwavemedia.com/blog/moodle-theme-maker-useful-bootstrap-4-components/3139/)

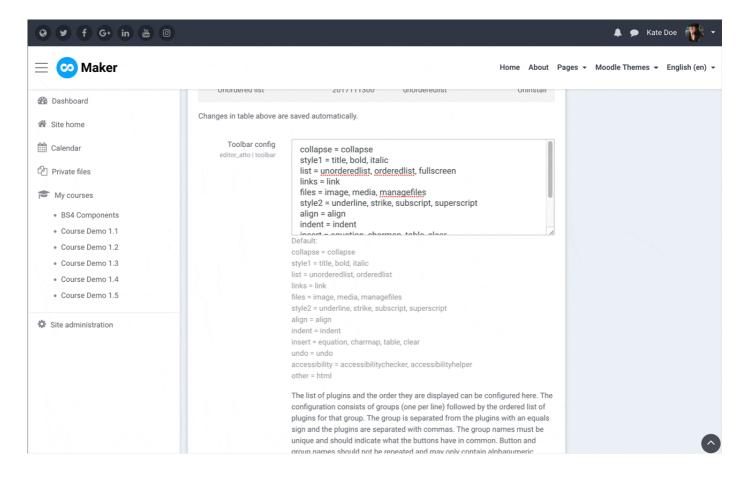
Labland/Impression/Herald/Gourmet/Element Theme: Tutorial 1 (https://elearning.3rdwavemedia.com/blog/add-useful-bootstrap-components-to-moodle-theme-gourmet/1939/) | Tutorial 2 (https://elearning.3rdwavemedia.com/blog/advanced-bootstrap-components-for-moodle-theme-impression/2459/)



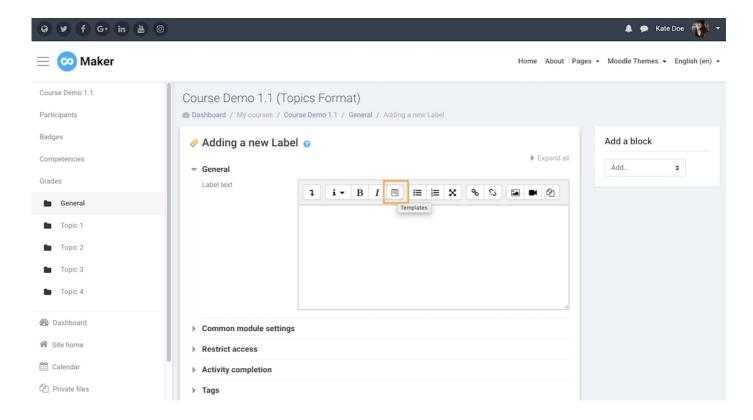
Step 3 – Add "Templates" to the Moodle text editor's toolbar

After creating your templates, you also need to add the "templates" utility to the Moodle text editor's toolbar so your users can access the templates.

Go to the text editor's settings page to configure: Site administration>Plugins>Text editors>Atto HTML editor



Now your teachers should be able to access all of the available templates in the text editor by clicking the "templates" icon in the text editor:

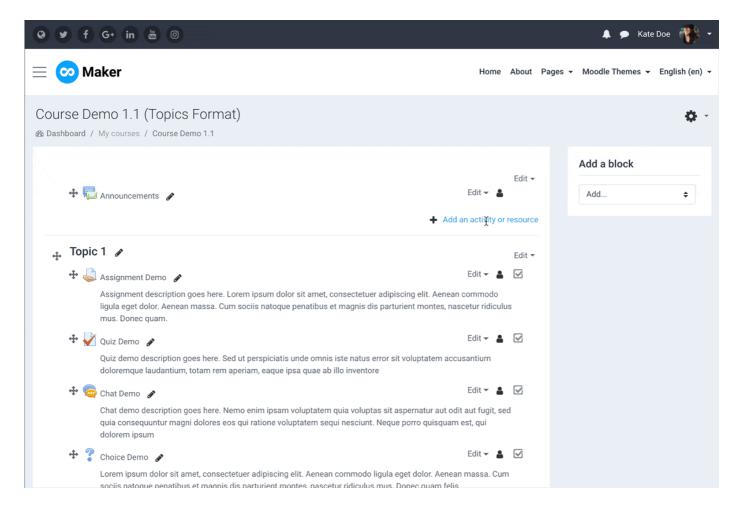


Tip: When working with templates **it's very helpful to make the text editor go fullscreen** so there is plenty of screen space for previewing and editing the inserted templates.

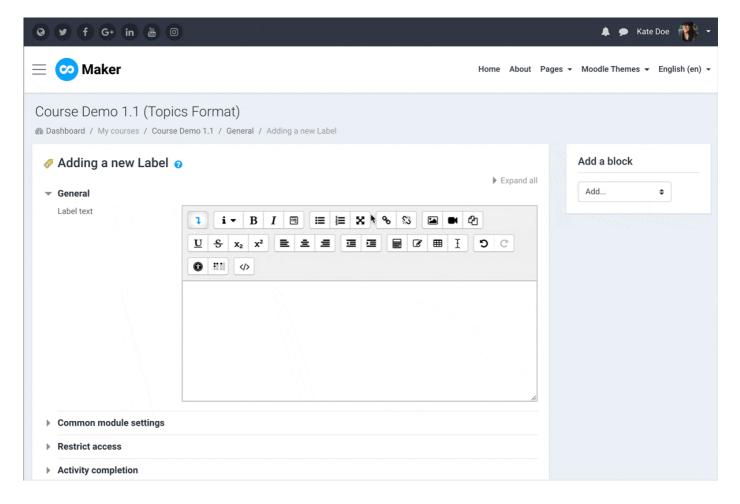
Learn more (https://elearning.3rdwavemedia.com/blog/how-to-make-your-moodles-text-editor-to-go-fullscreen/3487/)

Below are some screen captures to show you how to insert the templates to your desired course:

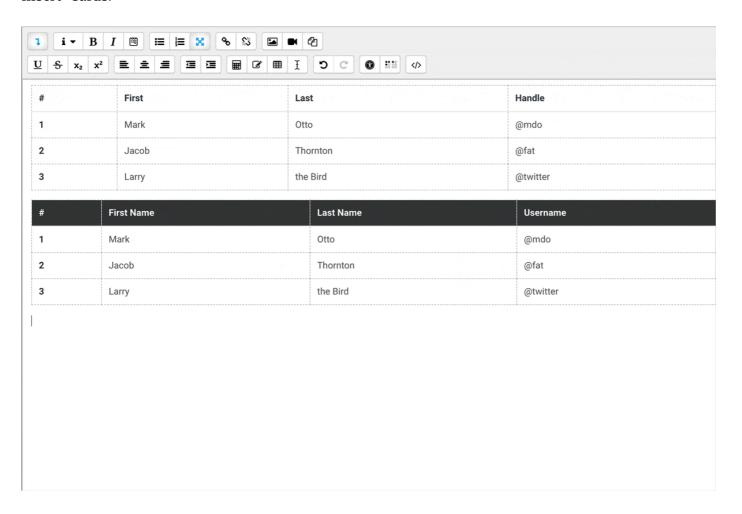
Add a label to a course so you can add content to the course:



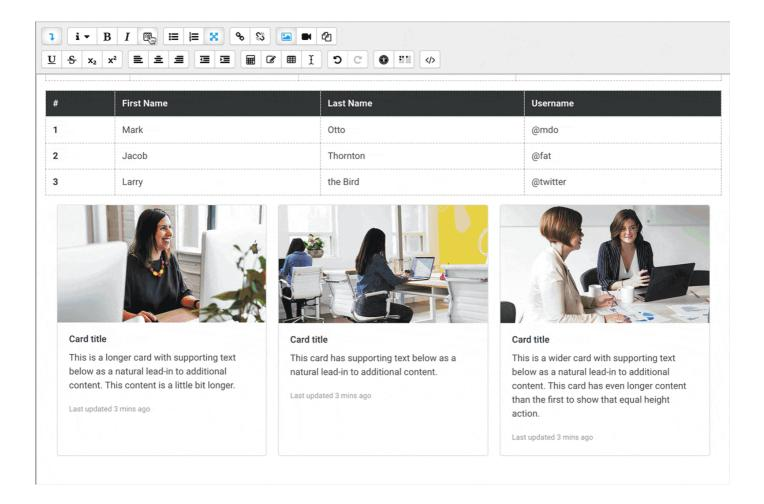
Insert "Tables":



Insert "Cards:



Insert "Buttons"



You May Also Like

- ▶ How to make your Moodle's text editor go fullscreen (https://elearning.3rdwavemedia.com/blog/how-to-make-your-moodles-text-editor-to-go-fullscreen/3487/)
- ▶ Moodle Theme Maker Useful Bootstrap 4 Components (https://elearning.3rdwavemedia.com/blog/moodle-theme-maker-useful-bootstrap-4-components/3139/)
- ▶ Add Useful Bootstrap Components to Moodle Theme Gourmet/Herald/Impression/Labland/Element (https://elearning.3rdwavemedia.com/blog/add-useful-bootstrap-components-to-moodle-theme-gourmet/1939/)
- ▶ Advanced Bootstrap Components for Moodle Theme Impression/Labland/Herald/Gourmet/Element (https://elearning.3rdwavemedia.com/blog/advanced-bootstrap-components-for-moodle-theme-impression/2459/)

Want to master Moodle?

Moodle 3.0x Masterclass: Complete Educator's Guide to Moodle (https://click.linksynergy.com/link? id=yEvJ0*btrl4&offerid=323057.622824&type=2&murl=https%3A%2F%2Fwww.udemy.com%2Fmoodle-tutorial%2F)

Moodle Tutorial for Educators - Learn Moodle to create WORLD CLASS online courses. Leverage Moodle 3 like a BOSS!

★★★★ 1500+ students enrolled



(https://click.linksynergy.com/link?

id=yEvJ0*btrl4&offerid=323057.622824&type=2&murl=https%3A%2F%2Fwww.udemy.com%2Fmoodle-tutorial%2F)



(https://click.linksynergy.com/link?

id=yEvJ0*btrl4&offerid=323057.622824&type=2&murl=https%3A%2F%2Fwww.udemy.com%2Fmoodle-tutorial%2F)

Are you a Moodle admin?

Moodle Administration Tutorial: Beginner, Intermediate Guide (https://click.linksynergy.com/link? id=yEvJ0*btrl4&offerid=323057.692610&type=2&murl=https%3A%2F%2Fwww.udemy.com%2Fmoodle-administration-tutorial%2F)

Learn World Class Moodle LMS Admin, Configure, Theme, Manage Courses, Users, Permissions, Roles, Security, Plugins...

★★★★ 2000+ students enrolled



(https://click.linksynergy.com/link?

id=yEvJ0*btrl4& offerid=323057.692610& type=2& murl=https%3A%2F%2Fwww.udemy.com%2Fmoodle-administration-tutorial%2F)





(https://click.linksynergy.com/link?

id=yEvJ0*btrl4& offerid=323057.692610& type=2& murl=https%3A%2F%2Fwww.udemy.com%2Fmoodle-administration-tutorial%2F)

Latest Moodle Theme



(http://elearning.3rdwavemedia.com/themes/moodle-theme-maker/)

Popular Moodle Courses

Learn to Host Moodle with Linux (https://click.linksynergy.com/link? id=yEvJ0*btrl4&offerid=323057.387856&type=2&murl=https%3A%2F%2Fwww.udemy.com%2Fmoodle-hosting-made-easy%2F)



Moodle Tutorial: EXPERT LEVEL Educator Course (https://click.linksynergy.com/link? id=yEvJ0*btrl4&offerid=323057.942512&type=2&murl=https%3A%2F%2Fwww.udemy.com%2Fmoodle-tutorial-advanced%2F)



(https://click.linksynergy.com/link?

id=yEvJ0*btrl4&offerid=323057.942512&type=2&murl=https%3A%2F%2Fwww.udemy.com%2Fmoodle-tutorial-advanced%2F)

Moodle Masterclass: Complete Educator's Guide to Moodle (https://click.linksynergy.com/link? id=yEvJ0*btrl4&offerid=323057.622824&type=2&murl=https%3A%2F%2Fwww.udemy.com%2Fmoodle-tutorial%2F)



(https://click.linksynergy.com/link?

id=yEvJ0*btrl4& offerid=323057.622824& type=2& murl=https%3A%2F%2Fwww.udemy.com%2Fmoodle-tutorial%2F)

Moodle Administration Tutorial: Beginner, Intermediate Guide (https://click.linksynergy.com/link? id=yEvJ0*btrl4&offerid=323057.692610&type=2&murl=https%3A%2F%2Fwww.udemy.com%2Fmoodle-administration-tutorial%2F)

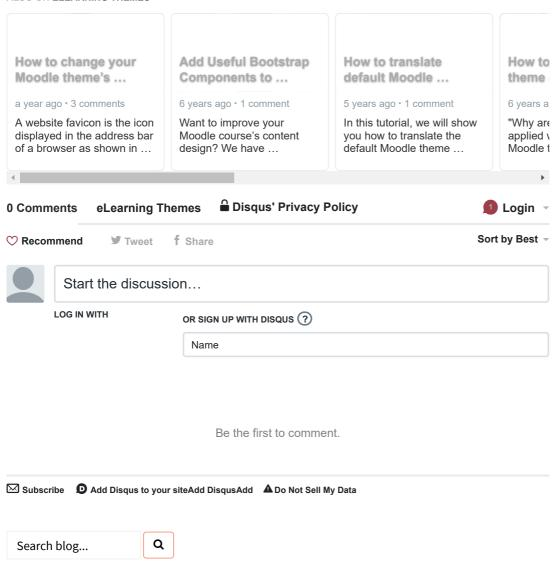


(https://click.linksynergy.com/link?

id=yEvJ0*btrl4&offerid=323057.692610&type=2&murl=https%3A%2F%2Fwww.udemy.com%2Fmoodle-administration-tutorial%2F)

Copyright © 2020 eLearning Themes Privacy Policy (/privacy) Terms (/terms) Licenses (/licenses)

ALSO ON ELEARNING THEMES



Latest Posts

How to add a contact form page to your Moodle site (https://elearning.3rdwavemedia.com/blog/how-to-add-a-contact-form-page-to-your-moodle-site/4526/)

17 April, 2020

Moodle Theme Maker – New Header Dropdown Menu (https://elearning.3rdwavemedia.com/blog/moodle-theme-maker-new-header-dropdown-menu/4505/)

16 April, 2020

 $Moodle\ Theme\ Maker-New\ Frontpage\ Data\ Box\ Widget\ Area\ (https://elearning.3rdwavemedia.com/blog/moodle-theme-maker-new-frontpage-data-box-widget-area/4498/)$

16 April, 2020

Moodle Theme Maker – What's New in Moodle 3.8+ (https://elearning.3rdwavemedia.com/blog/moodle-theme-maker-whats-new-in-moodle-3-8/4400/)

18 November, 2019

Moodle Boost and Boost-based Themes – How To Display Side Blocks On The Left Instead of Right

(https://elearning.3rdwavemedia.com/blog/moodle-boost-and-boost-based-themes-how-to-display-side-blocks-on-the-left-instead-of-right/4393/)

26 October, 2019